SHOCKWAVE





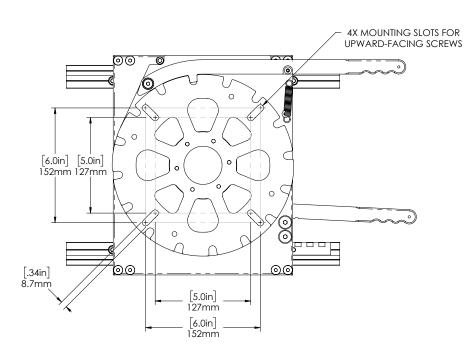


Shockwave Swivel Slide

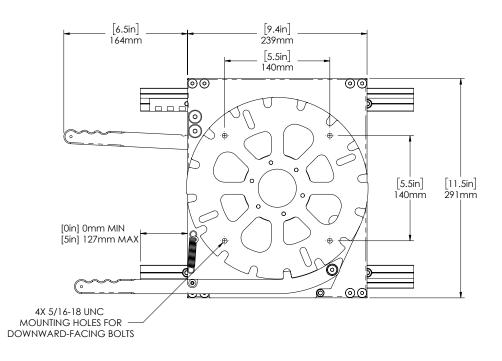
This swivel slide system has 5" [I27mm] of fore-aft travel and features premium igus track and cars for smooth operation. The 360-degree swivel has a positive lock that engages every 22.5° (I6 positions).

LEARN MORE ABOUT OUR PRODUCTS AT SHOCKWAVESEATS.COM

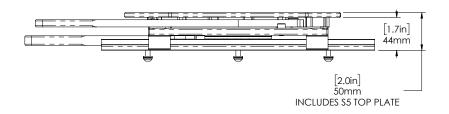
+1-778-426-8545 sales@shockwaveseats.com







MOUNTING PATTERN FOR DOWNWARD-FACING SCREWS





FOR MORE INFORMATION CALL US AT I-778-426-8545 OR VISIT US ONLINE AT WWW.SHOCKWAVESEATS.COM

PROPRIETARY AND CONFIDENTIAL

NOTICE: THIS DRAWING MAY REVEAL DESIGNS OR INFORMATION PROPRIETARY TO PROFESSIONAL COMPONENTS LTD. BY ACCEPTANCE OF REPRODUCTIONS, RECIPIENTS AGREE TO PROTECT PROFESSIONAL COMPONENTS LTD. RIGHTS AND ARE WARNED AGAINST USE OF THE DOCUMENT FOR ANY PURPOSE OTHER THAN THAT FOR WHICH IT WAS ISSUED.

SW-05488

S5-Pro Swivel Slide

WEIGHT: [11.3 lbs] 5.1 kg

SCALE:1:5

SHEET 2 OF 2 REV: 09